
# 7,509 SF ON 8.55 ACRES IS AVAILABLE FOR LEASE

# 157-159 CENTERPOINT BLVD.

CENTERPOINT COMMERCE & TRADE PARK EAST JENKINS TOWNSHIP, PA



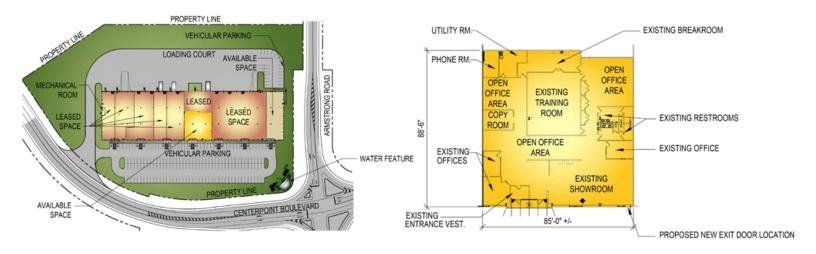
mericlereadytogo.com/145-173CenterPointBlvd





### **SITE PLAN**

### **FLOOR PLAN**



#### SIZE

 Available Space: Fully furnished 7,509 SF of office space, divisible to 3,753 SF.

Acreage: 8.55 acresBuilding Size: 84,121 SF

• **Building Dimensions**: 560' (length) x 150' (depth)

### **BUILDING CONSTRUCTION**

- **Floor**: 6" thick concrete floor slab reinforced with welded steel mats.
- **Roof**: Butler Manufacturing, MR-24 metal roof system.
- Exterior Walls: Architectural masonry, aluminum/ glazing entrance systems and metal wall panels with insulation.
- Clear Ceiling Height: 10'-0" above finish floor.
- The interior office finishes are upgraded with carpet tile, wallpaper, and ceramic wall tile in restrooms.
- Break Room comes equipped with refrigerator, microwave, and dishwasher.

#### **PARKING**

- Asphalt paving including heavy duty pave in truck areas.
- On-site parking for approx. 23 vehicles.

### **UTILITIES**

- HVAC: Packaged roof top units.
- **Electrical Service**: 200 amp, 120/208 volt, 3-phase service.
- **Lighting**: 2 x 4 fluorescent troffers with parabolic lenses.
- **Fire Protection**: Ordinary Hazard Class III wet sprinkler system.
- **Utilities**: All utilities shall be separately metered.
- Provisions for domestic water and natural gas shall be provided.

### **LOCATION**

- Park is less than one mile from I-81 and I-476.
- More than 470,000 live within 20 miles of the park.
- Foreign Trade Zone status possible.
- Located in close proximity to FedEx Ground, FedEx Express, FedEx SmartPost, and UPS.
- Centrally located within Scranton/Wilkes-Barre labor market.

Northeastern Pennsylvania is the center of the Boston/ Washington Corridor and is at the confluence of five major highways. Interstates 81, 80, 84, 380 and 476 meet at this inland hub and provide excellent access to firms wishing to serve Maine to Virginia and west to Ohio.

# CENTRALLY LOCATED ON NORTHEASTERN PENNSYLVANIA'S I-81 CORRIDOR

# **DEEP WATER PORTS**

PORT	MI	KM
Philadelphia	120	193
New York/New Jersey	121	195
Wilmington	132	212
Baltimore	191	307

# **TRAVEL DISTANCES**

CITY	MI	KM
Delaware Water Gap, PA	57	92
Allentown, PA	67	108
Morristown, NJ	96	155
Philadelphia, PA	113	182
Harrisburg, PA	116	187
Port Newark, NJ	126	203
New York, NY	128	206
Syracuse, NY	152	245
Baltimore, MD	194	312
Hartford, CT	198	319
Washington, DC	237	381
Pittsburgh, PA	290	467
Boston, MA	301	484

## 300 MILES NH Syracuse Toronto Boston MA RI NY Buffalo CT Hartford 95 Erie\_ PENNSYLVANIA 380 New York PORT OF 476 NEW YØRK & NEW JERSEY Pittsburgh Philadelphia Harrisburg ORT OF PHILADELPHIA PORT OF WILMINGTON MD PORT OF BALTIMORE Washington D.C. WV

EXCEPTIONALLY TALENTED LOCAL WORKFORCE AND JOB TRAINING GRANTS AVAILABLE

### **EMPLOYMENT & UNEMPLOYMENT DATA**

FOR LACKAWANNA & LUZERNE COUNTIES MORE THAN 470,000 PEOPLE LIVE WITHIN 20 MILES OF CENTERPOINT

YEAR	NEPA REGION CIVILIAN LABOR FORCE	EMPLOYED	UNEMPLOYED	NEPA	PA	US
2019	263,600	251,500	12,100	4.6%	3.9%	3.8%
2018	264,800	250,300	14,600	5.4%	4.8%	4.1%
2017	263,600	248,700	14,900	5.6%	4.9%	4.4%









# **DEVELOPMENT DIVISION**

**BOB BESECKER, VP** bbesecker@mericle.com

JIM HILSHER, VP jhilsher@mericle.com

BILL JONES, VP bjones@mericle.com

To learn more, please call one of us at **570.823.1100** to request a proposal and/or arrange a tour.



### **EXISTING SITE PLAN**

AVAILABLE 7,509 S.F. OFFICE SPACE WITHIN AN EXISTING 84,121 S.F. BUILDING

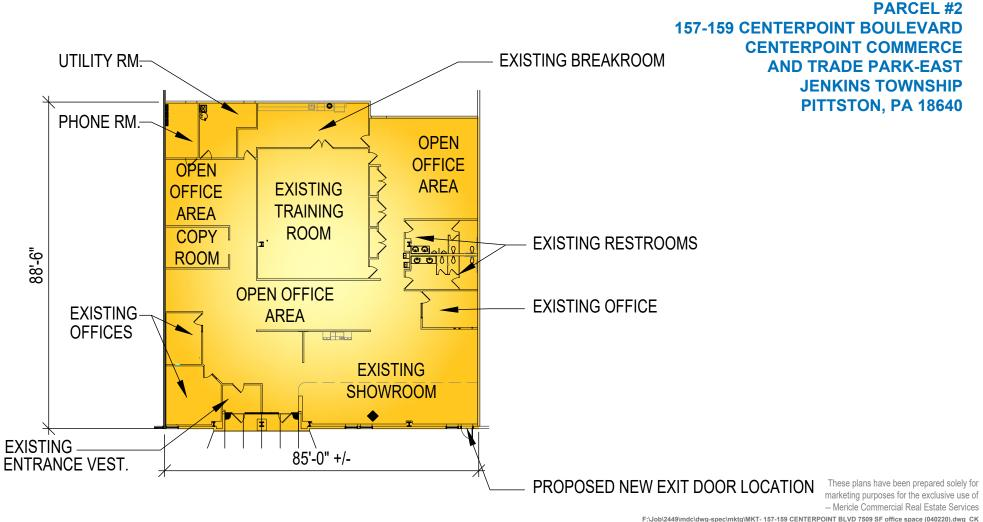
Developing Northeastern Pennsylvania's I-81 Corridor Since 1985



mericle.com

### **EXISTING FLOOR PLAN**

AVAILABLE 7,509 S.F. OFFICE SPACE WITHIN AN EXISTING 84,121 S.F. BUILDING



East Mountain Corporate Center







